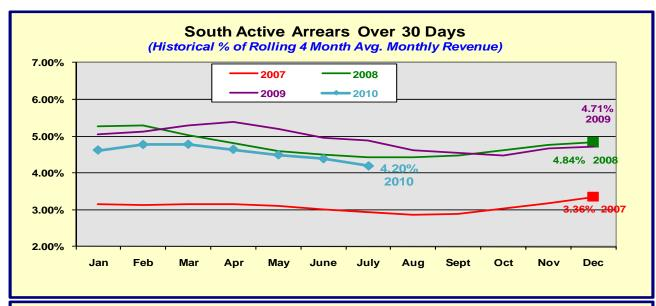
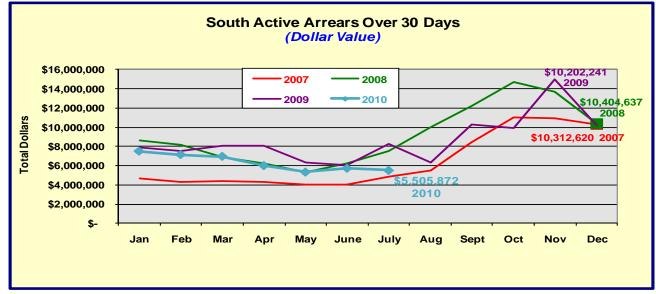


NV Energy South and North
Active Arrears
Inactive Arrears
Payment Arrangements
Closed Disconnect Non-Payments
Balance Carried Forward
Total Residential Customers
2005 – July 2010



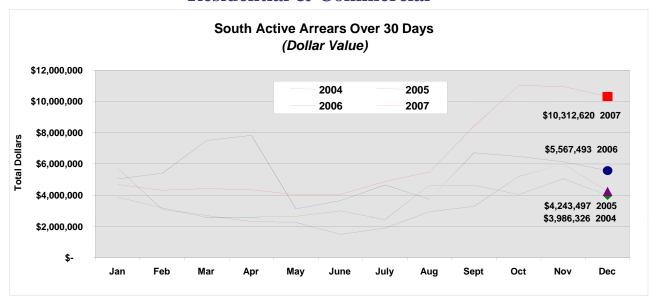
## NV Energy South Active Arrears 2007 – 2010 Residential & Commercial

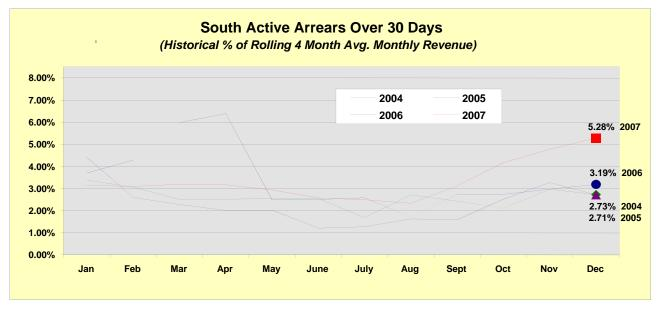






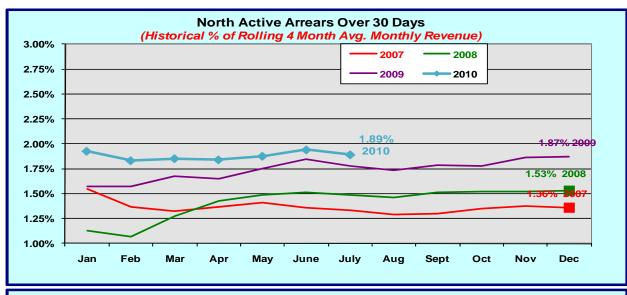
#### NV Energy South Active Arrears 2004 – 2007 Residential & Commercial

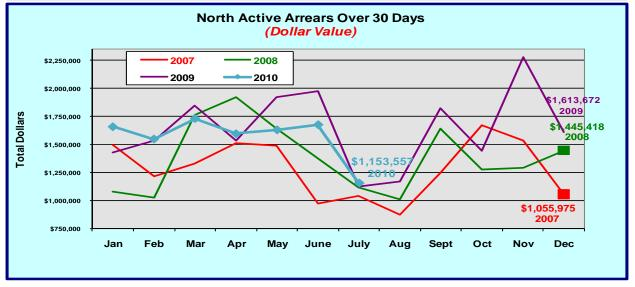






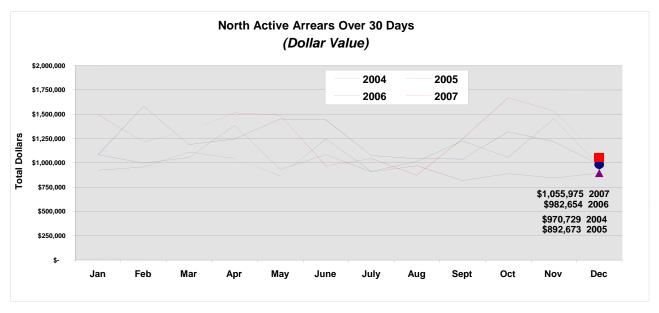
### NV Energy North Active Arrears 2007 – 2010 Residential & Commercial

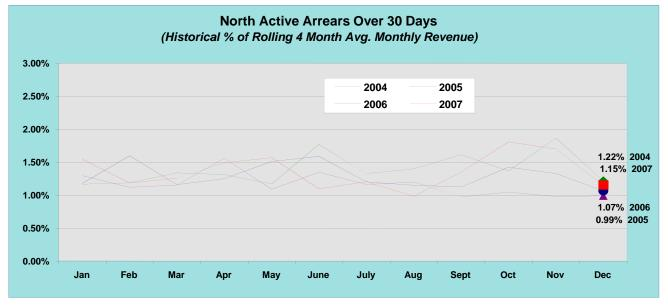






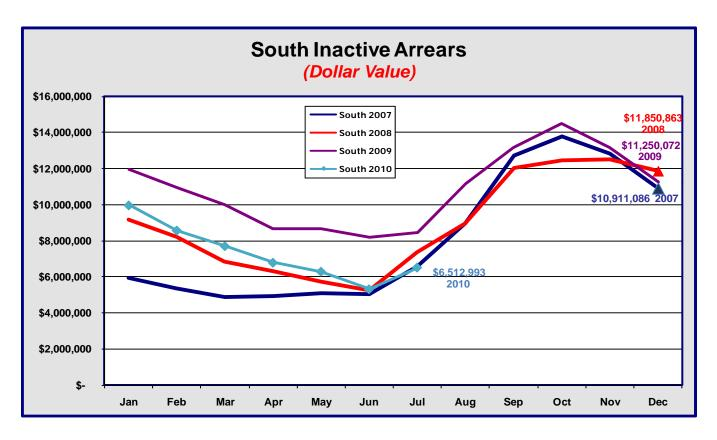
### NV Energy North Active Arrears 2004 – 2007 Residential & Commercial





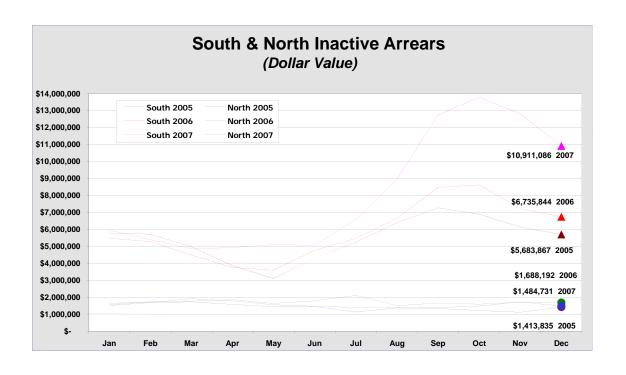


# NV Energy South Inactive Accounts 2007 – 2010 Residential & Commercial



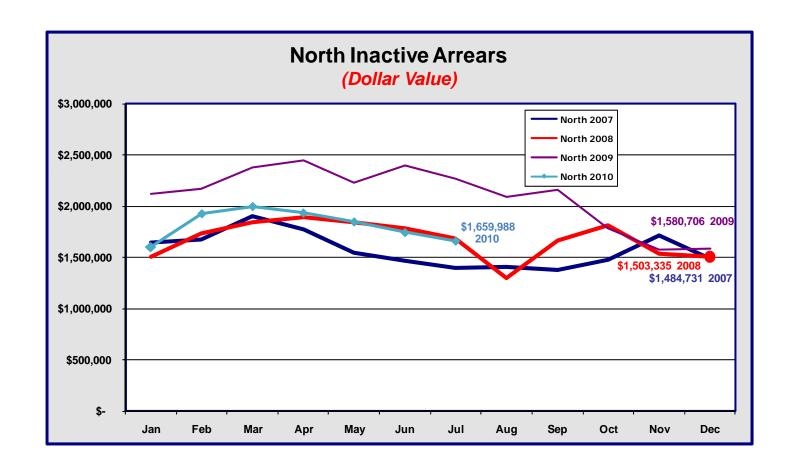


## NV Energy South & North Inactive Accounts 2005 – 2007 Residential & Commercial





# NV Energy North Inactive Accounts 2007 – 2010 Residential & Commercial



# NV Energy Total Residential Customers 2005 – July 2010

#### South

Date	Total Residential Customers
December 2005	682,753
December 2006	711,499
December 2007	724,950
December 2008	725,856
December 2009	726,174
July 2010	728,591

#### North

	Total Residential
Date	Customers
December 2005	265,785
December 2006	272,485
December 2007	275,933
December 2008	274,951
December 2009	276,257
July 2010	276,357