





Indexed Net Revenues: 2006 = 100 Non-Traditional Focusing on Non-Traditional Originatic Partnership with Origination delivering real results on Global Basis ML Global Non-Traditional Origination Revenues, '03-'06 (%) 2003 9 2006 **100**










5. Key Takeaways	4. Where we go from here: 2009	2. Compellive Landseape	1. Where we were: Progress 2002 - 2006	









5 Hedge Fuids a Wall belined cilent Sedinent	periururriighothire Merker	Emerging Warkers Wieldingen Blay	(2)	(I) Financial Asset Intermediation	Gurrent	New Trends in
□ Life Insurance	■ Property Derivatives	Commodities	■ Real Estate	New Asset Classes for Financial Intermediation	New	Growth Themes New Trends in Capital Markets


Annipality Selection of the selection of	Denvelization Statismenter. Administration Statismenter.	Hitaiding Merkets	(2) Principal Investing	Elnahelel Asser Intermediation	Menus (menus)	New Frends
		Significant Ancillary Revenues	- Highre for Fidhelpal	Fund-Based Businesses	New	GYOWIN PECIFICS New Trends in Capital Markets

chence sums: well berined client segment.	Deiwaitzitonoide Werkel	Emerging Warkets: Yield Debt Play	Principal investing	Firential Asset Intermediation	Current	New Tren
1-0 () () () () () () () () () (l lirkey, Middle East Bireadth & Depth	economies: - Brazil, Russia, India, China,	Emerging Markets countries moving to capital markets	Emerging Warkets	New	GYOWIN I POMES New Trends in Capital Markets


(ع) DeilValization of the Market Current New Trends in Capital Markets 20 □ Premium on expertise and - "Solution '-based products for lacksquare Gustomized expossure forRSK Transier via Derivatives |FlG/Corporates Assel Managers Impoveition - Key பிவட்டுர்விழ் New


Chense deservice lients Access Continue deservices (part) pools of injudity	(5) Hedge Funds a Well Defined Client Segment	bertuarization of the Market	Emaighte Markeis: Vield beet alay	Phiologiany stills	anchellasse hierageletten	Current	CIFOW New Trends
	Permanent Capital Formation	Convergence with Private Equity	• 'Big getting Bigger'	■ International ~40% of AuM	Continued AuM Growth Fuels Structural Change	New	©FOWED THEMS New Trends in Capital Markets

Electronic Market Access / Open & Closed (Dark) pools of liquidity	5. Hedge Funds: Waltbelined Client Segment	DESTRETERATION OF THE SPETICAL	Emerging Narkes:	Principal Investing	(有) (有) (有)	Current	New Trend
	Venues	 Multiple options for Trading 	Significant Margin Frosion	■ 50-60% of Volume in Vanilla	Continued Trading Automation	New	New Trends in Capital Warkets

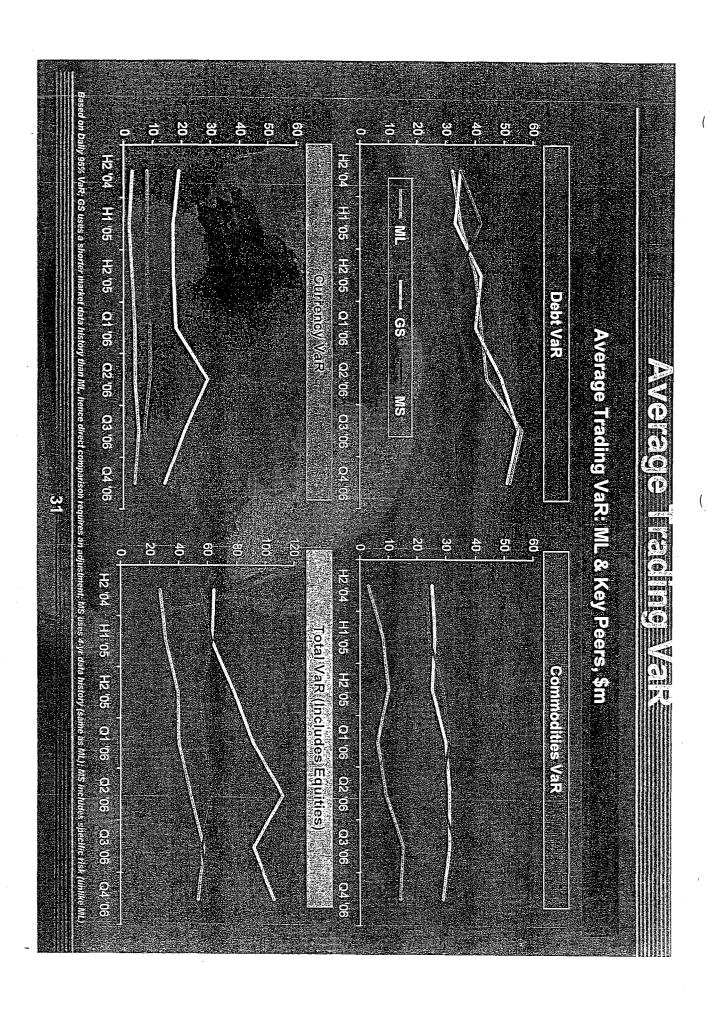



Incremental Revs '06F-'09, by Product, \$bn Commodities લવસ 5 0!5 _ _ _ 22 26 How will we get there? Ŗ Balance Sheet and Risk Discipline Emerging Markets Innovation and Technology Non-traditional Origination Mongages & Securitization ©ommercial Real Estate Key Geographic Drivers Principal & Proprietary Europe & Pac Rim Key Internal Drivers Key Product Drivers Talen: Build-up Derivatives Commodifies








		NIS					ŒS			M	err		<u>yr</u>	Gî			
Currency	Commodity	Equity	Debt	Total	Currency	commodity	Equity 	. Debt	Total	Currency	Commodity	Equity	Debt	Total	Risk Factor		
တ	23	26	- 35	56	- 8	25	27	35 	64	င	હ	9	32	27	[[#2]04]]	Average Hading valv. Nil & Ney Fee	
	24	26	42	63		20	2 2 2 3	33	83	2	&	12	35	31	Hn 405		
œ	29	24	34	55		25	2 42	42	78	ယ	10	14	40	39	H2 05	Valve IVIE	
9	31	25	35	58	lo	ين ج	69	40	92	4	ဝ	11	42	40	ar (06	o vely L	
9	28	29	39	63	28	5 5	2 63	_ 49	112	4	9	25	44	48	GZ (JG	eers, စု။	
7	33	26	33	56	2	2 <u>c</u>	<u> </u>	- 55 	92	5	: 5	1 6	56	57	OS (OS		
12	30	32	- 34	61	14		3 3	5 <u>1</u>	106	4	14	21	52	<u>.</u>	Q4 '06		























÷

